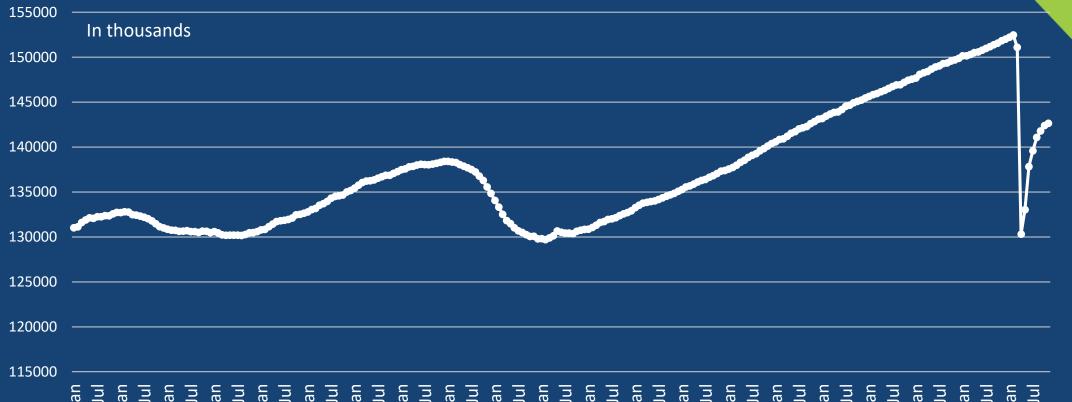
2020 REAL ESTATE FORECAST SUMMIT DECEMBER 10, 2020



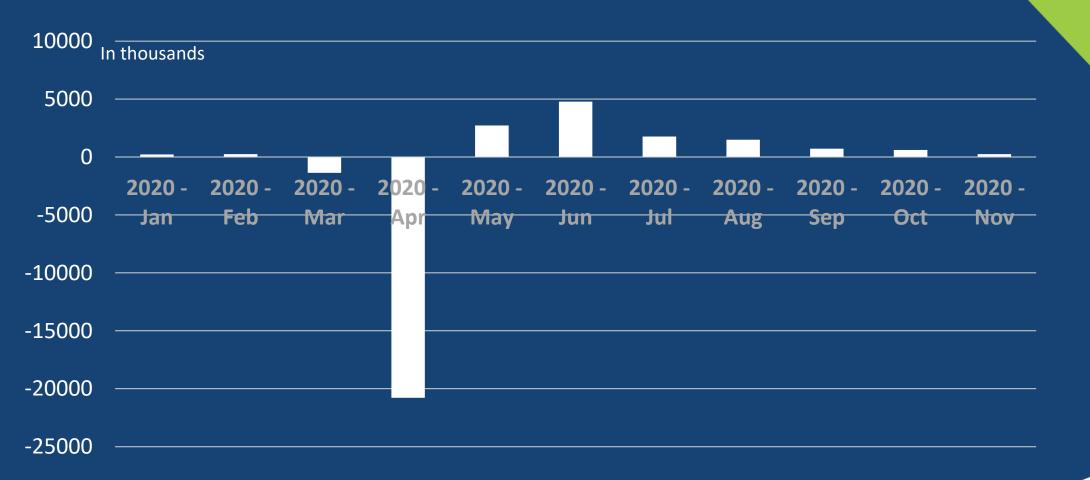


Jobs Recovery need another 9.8 million to get us to prior peak



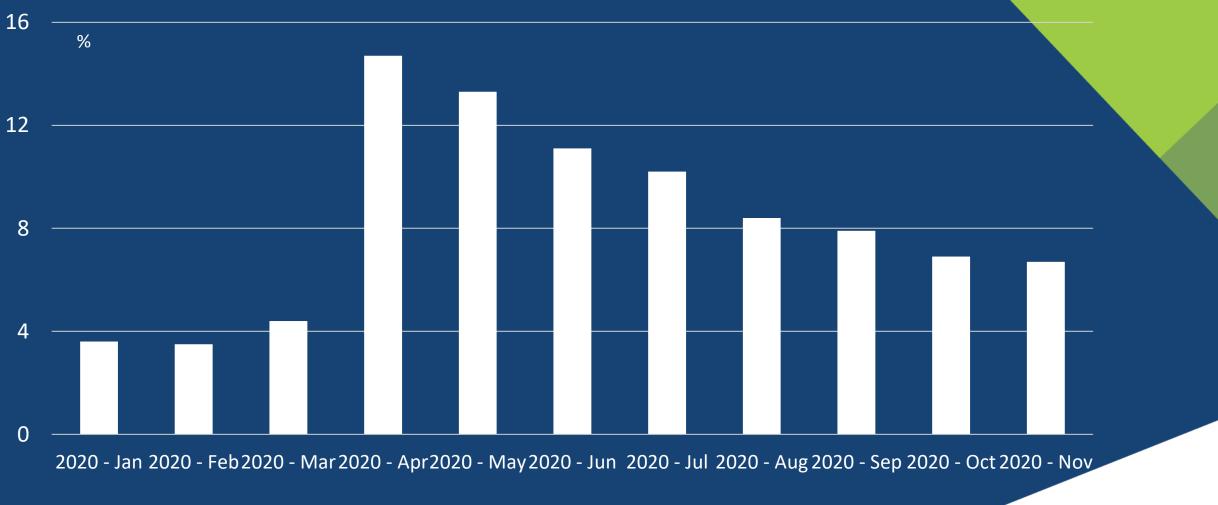
2005 - Jul 2009 - Jul 2004 - Jan 2009 - Jan - Jul 2005 - Jan 2008 - Jul 2012 - Jan 2006 - Jul - Jul 2010 - Jul 2015 - Jan - Jul 2000 - Jan 2000 - Jul 2002 - Jan 2002 - Jul 2003 - Jan 2003 - Jul 2006 - Jar 2008 - Jar 2010 - Jar 2012 - Ju 2013 - Jar 2016 - Ju nl -- Ju - Jan 2001 - Jar 2007 - Jar 2011 - Jar 2011 - Ju 2018 - Jar - Jar 2004 - Ju 2013 - Ju 2014 - Jar 2015 - Ju 2016 - Jar 2017 - Jai 2020 2001 2007 2014 2019 2017 2018 2019 2020

Monthly Job Additions Fizzling Out?





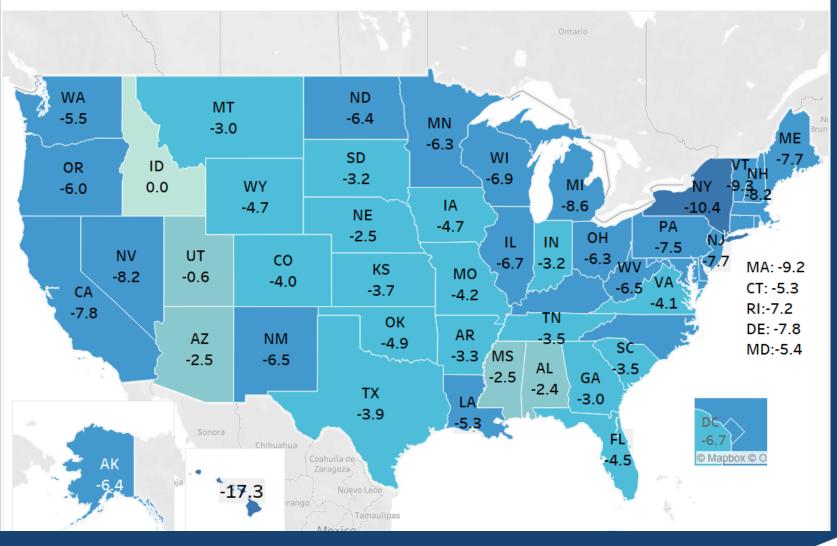
Unemployment Rate





Job Market Variations

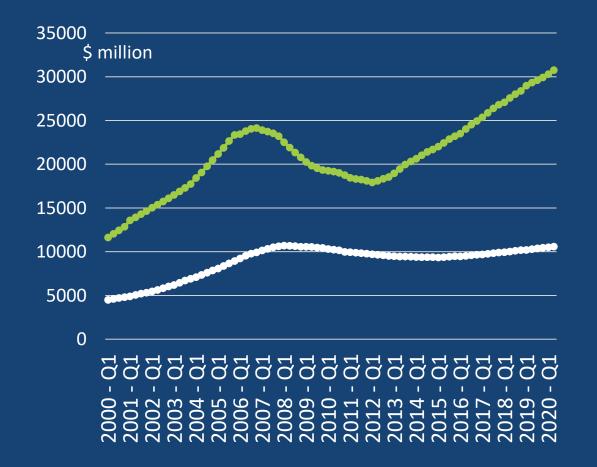
Year-over-year Percent Change in Nonfarm Payroll Employment in October 2020



Consumer Confidence Index (from Conference Board)



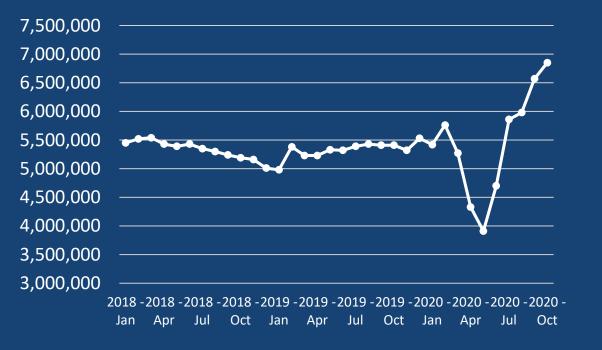
Housing Wealth = Home Valuation – Mortgage Outstanding

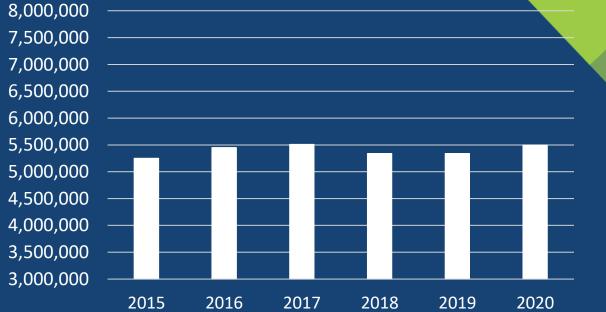


Dow Jones Index

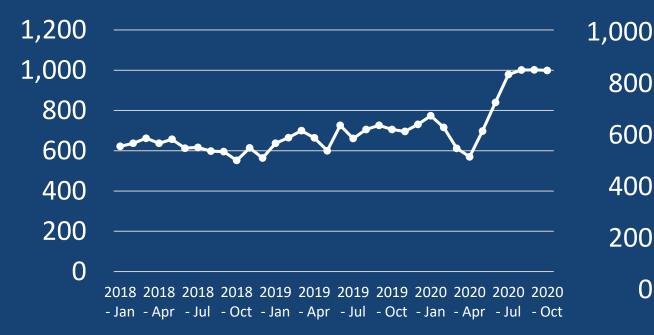


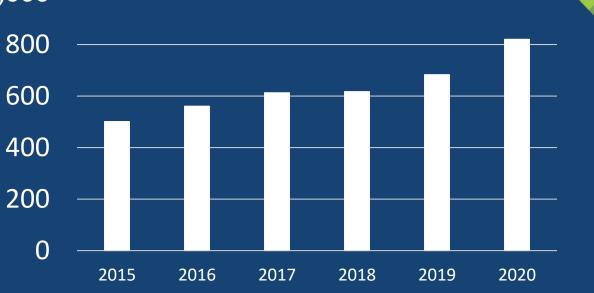
Existing Home Sales: Monthly and Annual





New Home Sales: Monthly and Annual







Forward Looking Indicators

| Indicator | % change from one year ago | Time Period |
|------------------------------------|-------------------------------|----------------|
| Pending Contracts | +20% | Oct. |
| Mortgage Purchase Applications | +27% | End of Nov. |
| Lockbox Openings (SentriLock®) | +21% | Oct. |
| Buyer Traffic (Realtor® Survey) | +32% | Oct. |
| Mortgage Rates | Record Low 2.77% | Nov. |

Months Supply of Inventory at All-time Low



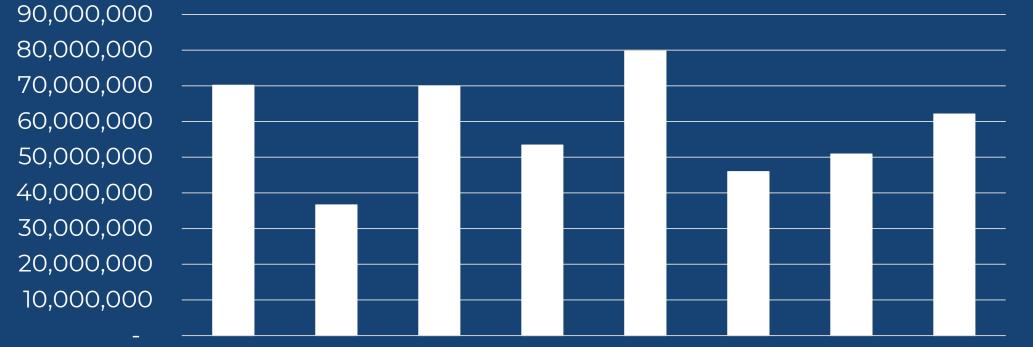
Office and Retail Space Net Absorption turns Negative

Net Absorption per Quarter





Industrial Space ... Net Absorption Positive



Net Absorption per Quarter

2018 Q4 2019 Q1 2019 Q2 2019 Q3 2019 Q4 2020 Q1 2020 Q2 2020 Q3



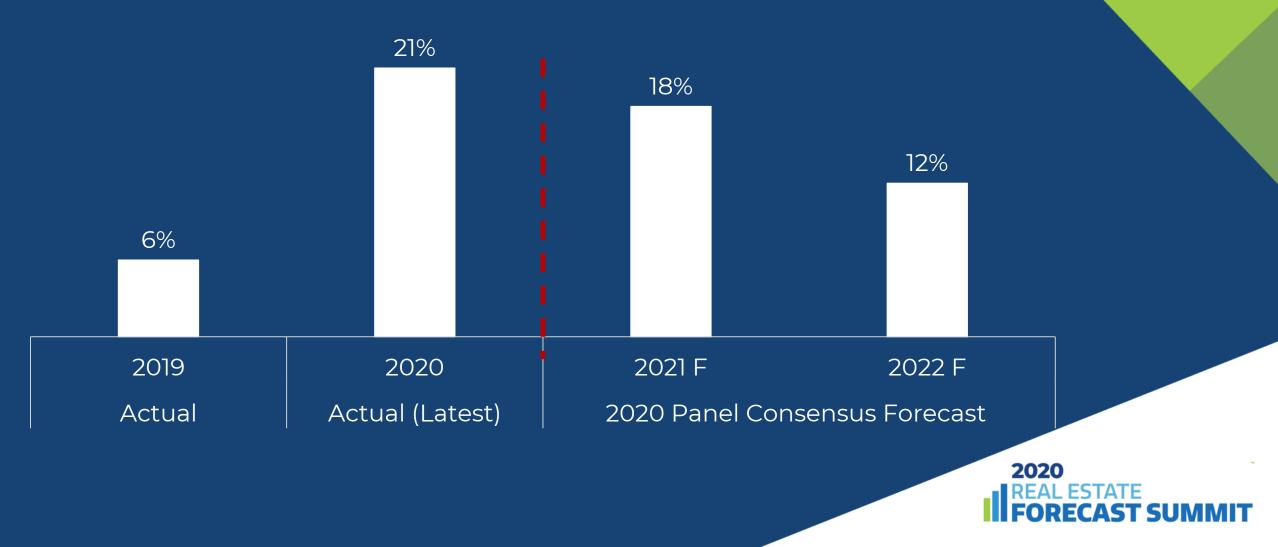
Consensus Outlook on Economy and Housing Market

| FORECAST: | 2020 A | 2021 F | 2022 F |
|-----------------------------|----------------|--------|--------------|
| GDP Growth | - 2.7 % | 3.5% | 3.0% |
| Unemployment Rate | 6.9 % | 6.2% | 5.0% |
| Inflation Rate | 1.2% | 1.7% | 2.0% |
| 30-year Fixed Mortgage Rate | 2.83% | 3.00% | 3.25% |
| Fed Funds Rate | .09% | .00% | .25 % |
| Home Price Change (YoY) | 15.5% | 8.0% | 5.5% |
| Housing Starts (Millions) | 1.53 | 1.50 | 1.59 |
| Percent Working From Home | 21% | 18% | 12 % |

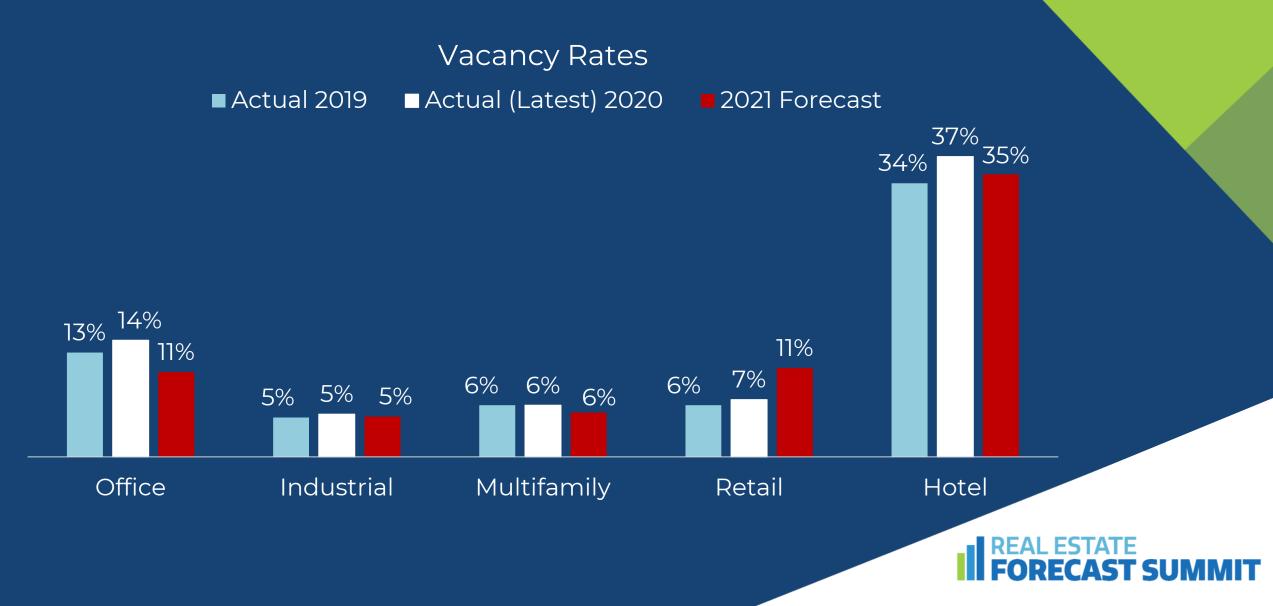


Consensus View of Work-from-Home

Percent of Workers Working from Home



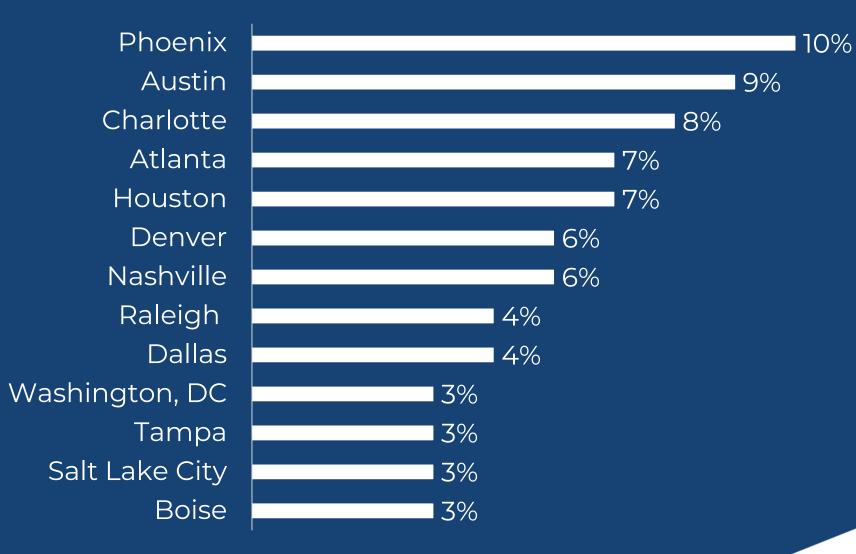
Consensus Outlook on Commercial Real Estate



NAR's Top Prospective Markets in Post-COVID 2021-2022



Consensus Top Prospective Markets in 2021





The 2020 NAR Consensus Forecast Survey was sent to the Real Estate Forecast Summit 2019 and 2020 panelists. NAR acknowledges their expertise and insights and thanks them for their time and participation.

2020 Panelists

Economy Panel

- Dr. David Berson, Chief Economist, Nationwide Mutual
- Dana Peterson, Chief Economist, Conference Board
- Dr. Nela Richardson, Chief Economist, ADP

Commercial Panel

- Jeanette Rice, Head, Multifamily Investment Research, CBRE
- Dr. Timothy Savage, Assistant Professor, New York University
- Dr. Igor Popov, Chief Economist, ApartmentList.com

Residential Panel

- John Burns, CEO, John Burns Consulting
- Ali Wolf, Chief Economist, Meyers Research
- Danielle Hale, Chief Economist, Realtor.com

Demographic Panel

- Dr. Richard Fry, Senior Research, Pew Research Center
- Dr. Rodney Harrell, Vice President, Home, Family, and Community, AARP
- Dr. Jessica Lautz, Vice President, Behavioral and Demographic Insights, NAR



2019 Panelists

Policy and Issues

- Alanna McCargo, Vice President for Housing Finance Policy, Urban Institute
- Edward Pinto, Resident Fellow and Director, American Enterprise Institute
- Kevin Baker, PhD, Senior Fellow, Joint Center for Housing Studies, Harvard University

Regional Differences

- Brad O'Connor, PhD, Chief Economist, Florida REALTORS[®]
- James Gaines, PhD, Chief Economist, Real Estate Center, Texas A&M University
- Leslie Appleton-Young, Chief Economist and Senior Vice-President, California Association of REALTORS®
- Lisa Sturtevant, PhD. Chief Economist, Virginia Association of REALTORS®

Commercial Real Estate

- Calvin Schnure, PhD, Senior Vice-President, Research and Economic Analysis, NAREIT
- Jim Costello, Senior Vice President, Real Capital Analytics
- KC Conway, Chief Economist, CCIM Institute
- Greg Willet, Chief Economist, RealPage

Sectors and Trade Groups

- Danielle Hale, Chief Economist, Realtor.com
- James Chessen, Executive Vice President and Chief Economist, American Bankers Association
- Mike Fratantoni, PhD, Chief Economist and Senior Vice President of Research and Industry Technology, Mortgage Bankers Association
- Danushka Nanayakkara-Skillington, Assistant Vice President, Forecasting and Analysis, National Association of Home Builders



THANK YOU



